MT8 PRO SERIES METERING

Maximum Flow Rate: 8.00 gph (30.28 lph) Minimum Flow Rate: 0.06 gph (0.227 lph)

Maximum Pressure: 3500 psi (241 bar) for Metallic Pump Heads

350 psi (24 bar) for Non-metallic Pump Heads

MANNER HYDRA-CELL PRO

METERING PUMP SOLUTIONS



Hydra-Cell Pro Metering Solutions pumps exceed API 675 performance standards for Steady-State Accuracy (±1%), Linearity (±3%), and Repeatability (±3%).

MT8 with Stainless Steel pump head

Triplex metering pump with "pulse-free" linear flow.

- Multiple-diaphragm design provides smooth, linear, virtually pulse-free flow without the need for expensive pulsation dampeners.
- Designed for low flow rates at high or low-to-medium pressures.
- Can run dry indefinitely without damage to the pump in the event of a blocked suction line or other conditions.
- Features simple-to-replace cartridge check valves with double-sealing surfaces.
- Electronic flow control increases accuracy and reliability.
- Available with manual flow adjustment that can be used in hazardous areas or for local flow control.
- The integral relief valve protects the pump from over pressurization on the discharge side.
- Handles a variety of processing fluids.

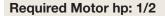
- One pump covers a wide range of flows and pressures reducing inventory requirements with fast, simple field conversion.
- Duplexing option doubles capacity and equipment savings.
- Hydraulically-actuated, balanced diaphragms provide superior performance across the entire pressure range.
- Seal-less design means no seals, cups, or packing to leak or replace.
- The patented overfill/underfill valve system ensures optimum actuating oil on every stroke for continuous accuracy and protects the pump and diaphragms.
- Rugged construction with sealing oil cap.
- Smaller footprint saves valuable space.



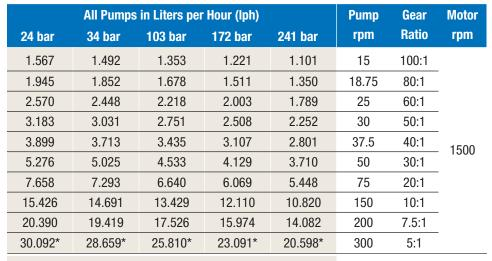
MT8 Pro Metering Pump | Performance

Maximum Flow at Designated Pressure for Pumps with Electronic Gearbox Reducers

	All Pumps i	Pump	Gear	Motor			
350 psi	500 psi	1500 psi	2500 psi	3500 psi	rpm	Ratio	rpm
0.479	0.473	0.429	0.387	0.349	18	100:1	
0.593	0.587	0.532	0.479	0.428	22.5	80:1	•
0.784	0.776	0.703	0.635	0.567	30	60:1	•
0.972	0.961	0.872	0.795	0.714	36	50:1	•
1.189	1.177	1.089	0.985	0.888	45	40:1	1800
1.609	1.593	1.437	1.309	1.176	60	30:1	1000
2.336	2.312	2.105	1.924	1.727	90	20:1	•
4.706	4.657	4.257	3.839	3.430	180	10:1	
6.218	6.156	5.556	5.064	4.464	240	7.5:1	
8.000*	8.000*	8.000*	7.320*	6.530*	360	5:1	



Flow rates above 8 gph are not guaranteed to meet API 675 Performance Standards; therefore, pump rpm should be limited to 315 at 350 psi and 352 at 1500 psi when using a 5:1 gear reducer and 1800 rpm motor. To reach 8 gph at pressures above 1700 psi with the same reducer and motor, the VFD will need to be programmed for operation above 60 Hz.



Required Motor kW: 0.37

Please Note: Systems vary. The MT8 pump must be calibrated once installed to ensure optimum performance. The API 675 Performance Standard is achievable for flow rates as low as 0.06 gph (or 0.227 lph). Please contact the factory for assistance.



Stainless Steel pump head



PVDF pump head



PVC pump head



Flow rates above 30.28 lph are not guaranteed to meet API 675 Performance Standards. To reach a flow rate of 30.28 lph with a 5:1 gear box and 1500 rpm motor, the VFD will need to be programmed for operation above 50 Hz.

MT8 Pro Metering Pump | Performance

Maximum Flow at Designated Pressure for Pumps with Manual Variable Speed Gearbox

- Minimum flow rate of 0.06 gph (0.227 lph) can be achieved at a Manual Dial Setting of 0.1.
- Flow rates above 8 gph (30.28 lph) are not guaranteed to meet API 675 Performance Standards.
- Only use motors (1/2-hp or 0.37 kW) with turndown ratios to match the appropriate range of applications.

Flow Rates in Gallons per Hour (gph)

Manual	All Pur	All Pumps				Metallic Pump Heads Only						
Dial	350 p	osi	500 p	si	1500	psi	2500	psi	3500	psi	Motor	
Setting	Flow Rate	rpm	Flow Rate	rpm	Flow Rate	rpm	Flow Rate	rpm	Flow Rate	rpm	rpm	
1	1.85	70	1.85	71	1.62	70	1.44	70	1.28	70		
2	3.67	144	3.64	144	3.26	143	2.92	143	2.62	143		
3	5.56	213	5.51	214	4.90	213	4.40	212	3.93	211	1800	
4	7.26	280	7.16	281	6.36	278	5.70	278	5.09	277	1000	
5					7.75	343	6.94	342	6.17	341		
6									7.08	405		

	<u> </u>									Motor
4.4	5	4.5	50	5.1	7	5.8	37	6.9	00	rpm
8.00	310	8.00	315	8.00	354	8.00	399	8.00	462	1800

Required Motor hp: 1/2

Flow Rates in Liters per Hour (lph)

Manual	All Pur	nps		Metallic Pun				p Heads Only					
Dial	24 b	ar	34 ba	ar	103 b	ar	172 b	ar	241 b	ar	Motor		
Setting	Flow Rate	rpm	Flow Rate	rpm	Flow Rate	rpm	Flow Rate	rpm	Flow Rate	rpm	rpm		
1	5.99	60	5.98	61	5.24	60	4.63	59	4.04	59			
2	11.53	121	11.39	121	10.21	120	9.24	120	8.11	120			
3	17.62	179	17.21	179	15.46	178	13.94	178	12.27	177			
4	23.04	234	22.64	235	20.31	233	18.28	232	16.12	231	1500		
5	28.22	288	27.86	289	24.97	286	22.36	286	19.73	285	1500		
6							26.09	339	23.23	338			
7							29.95	392	26.24	391			
8									29.59	444			

Manual Dial Setting to achieve Maximum Flow Rate at pressures shown above

5.4		5.50		7.0	7.00		7.10		8.10		
30.28	310	30.28	315	30.28	355	30.28	397	30.28	448	1500	
Required	Motor k	W: 0.37									

Due to the Wanner Engineering Continuous Improvement Program, specifications and other data are subject to change.



MT8 Pro Metering Pump | Specifications

MT8 Triplex Metering Pump Applications













Designed for low flow rates at high pressures, the groundbreaking MT8 metering pump is ideal for a variety of applications:

- Chemical Metering & Injection
- Food & Beverage Processing
- High-pressure Chemical Reaction
- High-pressure Process Chromatography
- Oil & Gas (offshore and onshore)
- Personal Care Product Manufacturing
- Pharmaceutical Manufacturing
- Plastics Processing
- Polyurethane Foam Production
- Power Plant/Boiler Feed
- Water & Wastewater Treatment

Pump Data

Diaphragms per Liquid End	3
Flow Control	Electronic variable speed drive
Maximum Discharge Pressu	re
8.8 (UP 11)	0500 1/0441

Metallic Heads: 3500 psi (241 bar)
Non-metallic Heads: 3500 psi (24 bar)

Maximum Inlet Pressure

Metallic Heads: 500 psi (34 bar) Non-metallic Heads: 300 psi (20 bar)

Operating Temperatures (min./max.)

Metallic Heads: $40^{\circ}\text{F} (4.4^{\circ}\text{C}) \text{ to } 250^{\circ}\text{F} (121^{\circ}\text{C})$ Non-metallic Heads: $40^{\circ}\text{F} (4.4^{\circ}\text{C}) \text{ to } 140^{\circ}\text{F} (60^{\circ}\text{C})$

Consult factory for temperatures outside this range

Consult factory for temper	atures vuisiue triis range
Inlet Port	1/4 inch NPT or BSPT
Discharge Port	1/4 inch NPT or BSPT
Maximum Solids Size	200 microns
Shaft Rotation	Bi-directional
Oil Capacity	1.75 US quarts (1.7 liters)
Suction Lift Capability	20 feet (6.1 meters)
Weight (less motor)	
Metallic Heads:	100 lbs. (45 kg)
Non-metallic Heads:	75 lbs. (34 kg)

Accessories, Options & Services

Consult Wanner Engineering for complete details about available accessories and options as well as special services.

- Different Gearbox Ratios
- Oil Cooler Systems
- Actuating Oils
- Magnetic Drain Plug
- Motors (Standard/Hazardous-duty)
- Controllers
- Control Freak Touch-screen Metering Controller
- SmartDrive Motor-Controller
- Calibration Cylinders
- Back Pressure Valves
- Pressure Relief Valves
- Testing Services
- System Components, Priming Kits and Plugs
- Replacement Part Kits and Tool Kits
- Pulsation Dampeners
- Customization Services



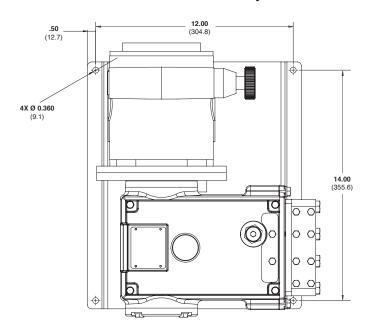
MT8 Pro Metering Pump | Drawings

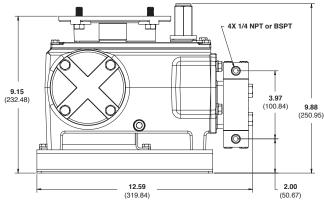
Representative Drawings Inches (mm)

Metallic Pump Heads

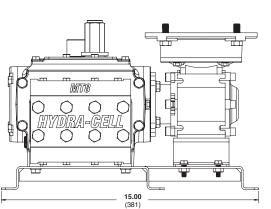
3.63 (92.08) 14.20 (360.68) 8.70 (220.98)

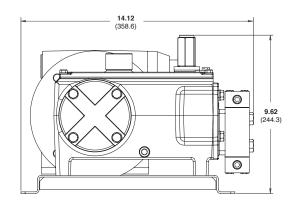
Metallic Heads with Manual Adjustment

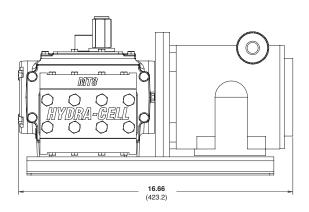




7.75 (196.85)







Note: Dimensions are for reference only. Contact factory for certified drawings.

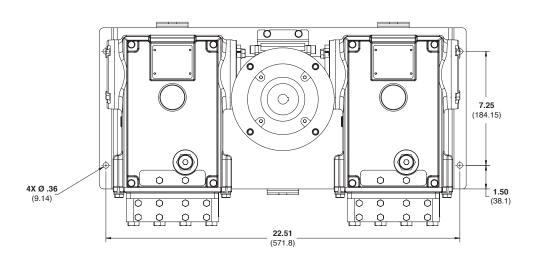


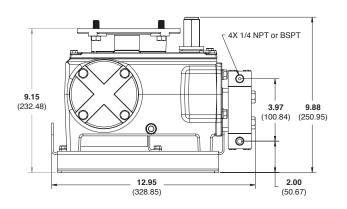
.400 (10.16)

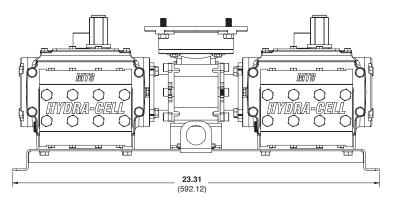
MT8 Pro Metering Pump | Drawings

Representative Drawings Inches (mm)

Metallic Heads with Duplexing Option







Note: Dimensions are for reference only. Contact factory for certified drawings.

MT8 Duplexing Option

Two MT8 pumps can be run with only one gearbox and one motor. This "duplexing" option doubles capacity with a smaller footprint and lower investment cost than conventional metering pumps.



MT8 Pro Metering Pump | How to Order

Ordering Information

A complete pump order number contains 16 digits based on the specified pump materials listed below:

1 2 3	4 5	6	7	8	9	10	11	12	13	14	15	16
M T				J	N							

Digit	Order Code	Description
1-2	MT	Pump Model Size Triplex Metering Pumps
3-4	08 8D	Pump Capacity 0.06 - 8.00 gph (0.227 - 30.28 lph) MT8 Duplex 0.06 - 8.00 gph (0.227 - 30.28 lph) per pump
5	N M	Pump Version NPT Ports BSPT Ports
6-7	SN TN AN VN MN	Pump Head 316 SST Hastelloy C Alloy 20 PVC PVDF
8	J	Diaphragm PTFE
9	N	Leak Detection Style No leak detection
10-11	SS TT AA	CV Ball/Seat 316 SST / 316 SS Hastelloy C / Hastelloy C Alloy 20 / Alloy 20
12	G K	Hydraulic End Oil 5W30 (Synthetic oil) Food-contact oil
13	A B C D E H M	Motor Flange Size NEMA 56C NEMA 143/145TC IEC 63 B5 IEC 71 B5 IEC 80 B5 NEMA 56C (MA only) IEC 80 B14 (MA or MX only) No motor flange

Digit	Order Code	Description
14-15		Gearbox Ratio
	00	100:1
	80	80:1
	60	60:1
	50	50:1
	40	40:1
	30	30:1
	20	20:1
	10	10:1
	07	7.5:1
	05	5:1
	MA	Manual adjustment
		(specify H or M flange for this option)
	MX	Manual adjustment ATEX
		(specify M flange for this option)
	XX	No gearbox
16		Baseplate
	C	Carbon Steel (Epoxy painted)
	S	SST
	M	Carbon Steel (Epoxy painted) Manual adjustment
	T	SST Manual adjustment
	X	No baseplate

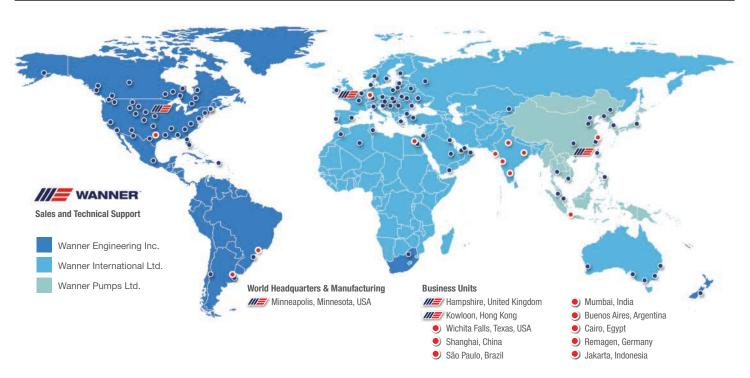


The MT8 is optionally available with a manual adjustment controller to provide local control of the flow rate at the pump. It can be used in hazardous-duty locations and to expand the turndown ratio within the performance envelope of the pump. Specify MA or MX Gearbox Ratio (Digits 14-15) with H or M Motor Flange Size (Digit 13) and M or T Baseplate (Digit 16).





Partners in over 70 countries



Wanner worldwide

GLOBAL SALES & TECHNICAL SUPPORT

WANNER ENGINEERING, INC.™ WORLD HEADQUARTERS &

MANUFACTURING

Minneapolis, Minnesota USA t: 612-332-5681 e: sales@wannereng.com Hydra-Cell.com

REGIONAL OFFICE

Wichita Falls, Texas USA t: 940-322-7111 e: sales@wannereng.com

LATIN AMERICAN OFFICE

São Paulo, Brazil t: +55 (11) 99582-1969 e: mmagoni@wannereng.com Hydra-Cell-Pumps.com.br

WANNER INTERNATIONAL, LTD.™

UNITED KINGDOM

8 & 9 Fleet Business Park Sandy Lane • Church Crookham Hampshire UK GU52 8BF

t: +44 (0) 1252 816847 e: support@wannerint.com Hydra-Cell.co.uk

WANNER PUMPS, LTD.™

Kowloon, HONG KONG t: +852 3428 6534 e: sales@wannerpumps.com WannerPumps.com

Shanghai, CHINA t: +86-21-6876 3700 e: sales@wannerpumps.com WannerPumps.com

