Maximum Flow Rate: 2.9 gpm (11.2 l/min)

Maximum Pressure: 2500 psi (172 bar) for Metallic Pump Head

## **WANNER** HYDRA-CELL PRO

SEAL-LESS PUMP TECHNOLOGIES



CA CE

D04 shaft-driven with 316L Stainless Steel pump head.

## A higher standard of pump performance and efficiency.

- Seal-less design API 674 pumps that also exceed API 675 standards for accuracy, linearity and repeatability.
- True positive displacement pumping action achieves overall efficiency of >90%, targeting improvements at lower speeds and higher pressures.
- No mechanical dynamic seals, packing, or cups to leak, wear or replace – reduces maintenance, costs and downtime.
- Pumped liquid is 100% contained prevents degradation, contamination and environmental risks.

- Patented hydraulic oil management system protects diaphragms under closed or restricted inlet conditions.
- Can run dry indefinitely without damage to the pump.
- Reliably handles a wide range of viscosities and shear sensitivities, corrosive liquids, abrasives, slurries and particulates.
- Reduced ownership costs in acquisition, operation, service, maintenance, and energy use.

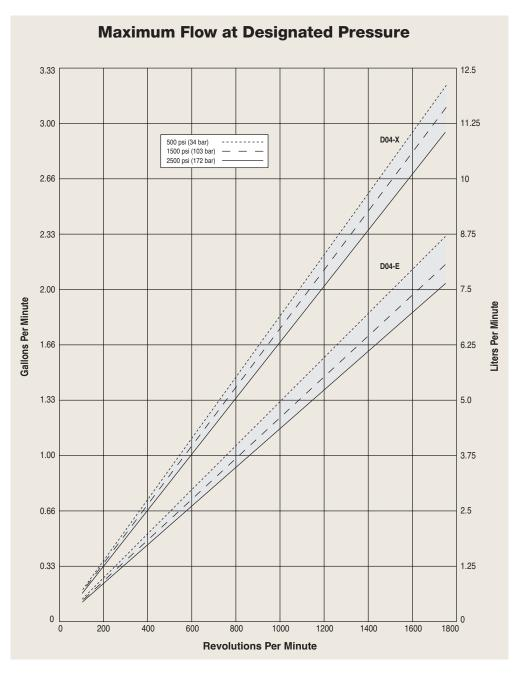


# **D04 Pro Series** | Performance

## **Capacities**

	Max. Input	Max. Flow Capacities   @2500 psi (172 bar)		Max. Inlet Pressure		Max. Discharge Pressure  Metallic Heads	
Model	rpm	gpm	l/min	psi	bar	psi	bar
D04-X	1750	2.9	11.2	500	34	2500	172
D04-E	1750	2.0	7.7	500	34	2500	172

Performance and specification ratings apply to D04 configurations unless specifically noted otherwise.



Due to the Wanner Engineering Continuous Improvement Program, specifications and other data are subject to change.

# **D04 Pro Series** | Specifications

Flow Capacities @2500 psi (172 bar)						
Model	rpm	gpm	l/min			
D04-X	1750	2.95	11.16			
D04-E	1750	2.04	7.71			

Delivery @ 500 psi (34 bar)					
Model	gal/rev	liters/rev			
D04-X	0.0019	0.0070			
D04-E	0.0013	0.0050			
<b>Dolivery</b> @ 1500 pci /102 bor\					

Jelivery @	1500 psi (103 bar)	
Model	gal/rev	liters/rev
D04-X	0.0018	0.0067
D04-E	0.0012	0.0047

Delivery @ 2		
Model	gal/rev	liters/rev
D04-X	0.0017	0.0064
D04-E	0.0012	0.0044

Maximum Discha	irge Pressure
Metallic Heads:	2500 psi (172 bar

## Maximum Inlet Pressure

Metallic Heads: 500 psi (34 bar)

## **Maximum Operating Temperature**

Metallic Heads: 250°F (121°C)

Consult factory for correct component selection for temperatures from 160°F (71°C) to 200°F (93.3°C).

Maximum Solids Size 200 microns

Inlet Port 1/2 inch NPT 600lb ANSI RF flange

#### **Calculating Required Power**

$$\frac{6 \times \text{rpm}}{63,000} + \frac{\text{gpm x psi}}{1,460} = \text{electric motor hp}$$

$$\frac{6 \times \text{rpm}}{84,428} + \frac{\text{l/min x bar}}{511} = \text{electric motor kW}$$

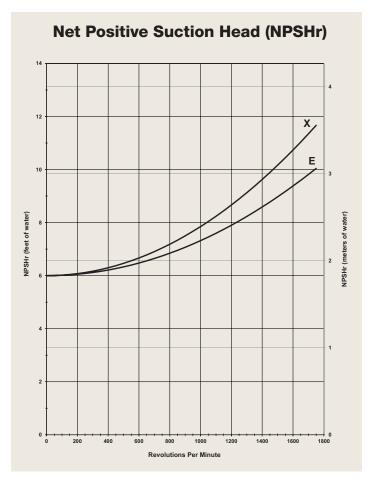
#### Attention!

When using a variable frequency drive (VFD) controller, calculate the hp or kW at minimum and maximum pump speed to ensure the correct hp or kW motor is selected. Note that motor manufacturers typically de-rate the service factor to 1.0 when operating with a VFD.

#### **Calculating Pulley Size**

$$\frac{\text{motor pulley OD}}{\text{pump rpm}} = \frac{\text{pump pulley OD}}{\text{motor rpm}}$$

Discharge Port	1/2 inch NPT
	2500lb ANSI RF flange
Shaft Diameter	7/8 inch (22.2 mm)
<b>Shaft Rotation</b>	Reverse (bi-directional)
Bearings	Precision ball bearings
Oil Capacity	1.1 US quarts (1.05 liters)
Weight	37 lbs. (16.8 kg)



#### **Suction Lift**

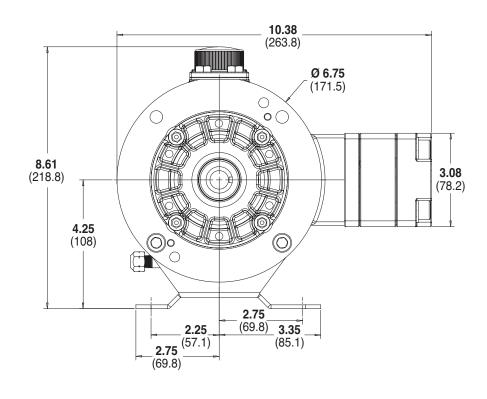
Each Hydra-Cell pump has different lift capability depending on model size, cam angle, speed, and fluid characteristics. To ensure that your specific lift characteristics are met, refer to the inlet calculations regarding friction, and acceleration head losses in your Hydra-Cell Product Manual. Compare those calculations to the NPSHr curves above.

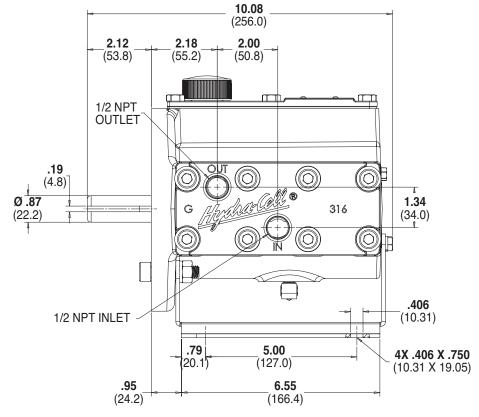
Due to the Wanner Engineering Continuous Improvement Program, specifications and other data are subject to change.



# **D04 Pro Series** | Representative Drawings

## **D04 Models with Metallic Pump Head Inches (mm)**





Note: Dimensions are for reference only. Contact factory for certified drawings.



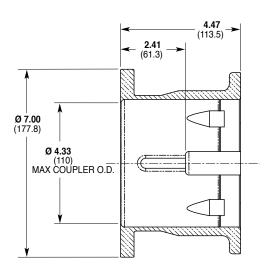
# **D04 Pro Series** | Adapters / Valves

## Pump/Motor Adapter Inches (mm)

#### Part Number: A04-001-1202

Must be ordered separately for D04 models for use with 56C, 143TC and 145TC frame motors.

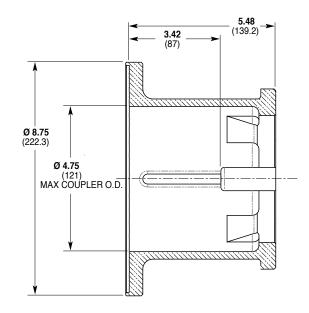
Metric adapter available - consult factory.



#### Part Number: A04-002-1202

Must be ordered separately for D04 models for use with 182TC, 184TC, 213TC and 215TC frame motors.

Metric adapter available - consult factory.



### **Valve Selection**

A seal-less C62 Pressure Regulating Valve is recommended for Hydra-Cell Pro D04 pumping systems, especially for high-pressure requirements or when handling dirty fluids.



For complete specifications and ordering information, consult the Hydra-Cell Master Catalog.



# **D04 Pro Series** | Options

### **Consult the Hydra-Cell Master Catalog for:**

- Motors, bases, couplings and other pump accessories
- Hydra-Oil selection and specification information
- Design considerations, installation guidelines, and other technical assistance in pump selection



D04 shaft-driven with 316L Stainless Steel pump head.



D04 shaft-driven with Brass pump head.

# **D04 Pro Series** | How to Order

## **Ordering Information**

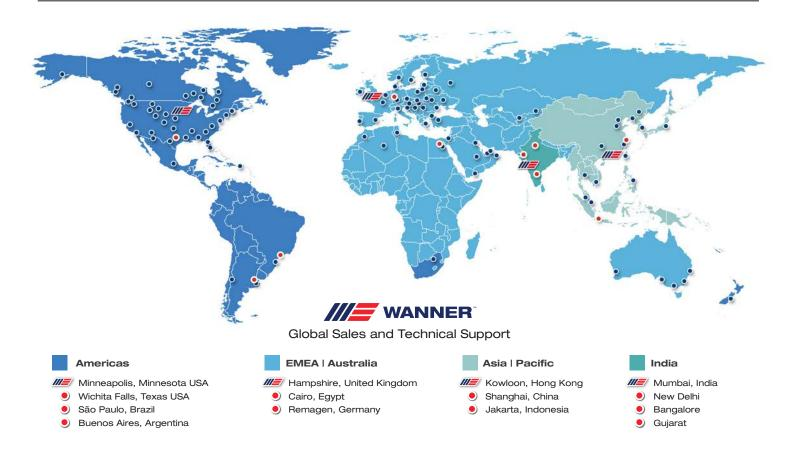
A complete D04 Series Model Number contains 12 digits including 8 customer-specified design and materials options, for example: D04XABTHFECG.

1 2	3	4	5	6	7	8	9	10	11	12
D    0	4		A							

Digit	Order Code	Description
1-3	D04	Pump Configuration Shaft-driven (NPT Ports)* *Pump/motor adapters ordered separately. See page 5.
4	X E	Hydraulic End Cam Max 2.9 gpm (11.2 l/min) @ 1750 rpm Max 2.0 gpm (7.7 l/min) @ 1750 rpm
5	Α	Pump Head Version NPT Ports
6	B S T	Pump Head Material Brass 316L Stainless Steel Hastelloy C
7	E	Diaphragm & O-ring Material EPDM (requires EPDM-compatible oil – Digit 12 oil code J)
	G J P T	FKM PTFE Neoprene Buna-N
8	D H N T	Valve Seat Material Tungsten Carbide 17-4 Stainless Steel Nitronic 50 Hastelloy C
9	D F N T	Valve Material Tungsten Carbide 17-4 Stainless Steel Nitronic 50 Hastelloy C

Digit	Order Code	Description
10		Valve Springs
	Ε	Elgiloy
	T	Hastelloy C
11		Valve Spring Retainers
	C	Celcon
	Н	17-7 Stainless Steel
	M	PVDF
	P	Polypropylene
	T	Hastelloy C
	Υ	Nylon
12		Hydra-Oil
	G	5W30 cold-temp severe-duty synthetic oil
	J	20-wt EPDM-compatible oil
	K	Food-contact oil

## Partners in over 70 countries



### Wanner worldwide

**GLOBAL SALES & TECHNICAL SUPPORT** 

### WANNER ENGINEERING, INC.

WORLD HEADQUARTERS & MANUFACTURING

Minneapolis, Minnesota USA t: 612-332-5681 e: sales@wannereng.com Hydra-Cell.com

#### **REGIONAL OFFICE**

Wichita Falls, Texas USA t: 940-322-7111 e: sales@wannereng.com

#### **LATIN AMERICAN OFFICE**

São Paulo, Brazil t: +55 (11) 99582-1969 e: mmagoni@wannereng.com Hydra-Cell-Pumps.com.br

### WANNER INTERNATIONAL, LTD.

**UNITED KINGDOM** 

Church Crookham, Hampshire UK GU52 8BF

t: +44 (0) 1252 816847 e: support@wannerint.com Hydra-Cell.co.uk

#### **WANNER PUMPS. LTD.**

Kowloon, HONG KONG t: +852 3428 6534 e: sales@wannerpumps.com WannerPumps.com

Shanghai, CHINA t: +86-21-6876 3700 e: sales@wannerpumps.com WannerPumps.com

### WANNER INDIA PVT. LTD.

Mumbai, INDIA t: +91 (22) 22044766 e: support@wannerindia.com WannerIndia.com

